

# SEMITOP® 2

## **IGBT** Module

## SK25GH063

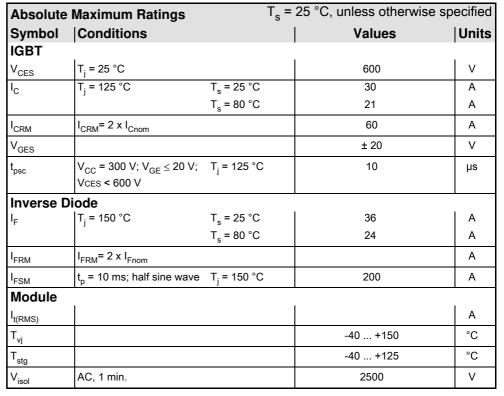
Preliminary Data

### **Features**

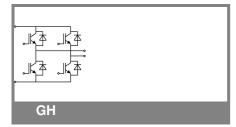
- · Compact design
- · One screw mounting
- Heat transfer and isolation through direct copper bonded aluminium oxide ceramic (DCB)
- N channel, homogeneous Silicon structure (NPT-Non punchtrough IGBT)
- High short circuit capability
- Low tail current with low temperature dependence
- UL recognized, file no. E63532

## **Typical Applications\***

- Switching (not for linear use)
- Inverter
- Switched mode power supplies
- UPS



Characte	T <sub>s</sub> =	T <sub>s</sub> = 25 °C, unless otherwise specified					
Symbol	Conditions		min.	typ.	max.	Units	
IGBT	•						
$V_{GE(th)}$	$V_{GE} = V_{CE}$ , $I_C = 0.7 \text{ mA}$		4,5	5,5	6,5	V	
I <sub>CES</sub>	$V_{GE} = 0 V, V_{CE} = V_{CES}$	T <sub>j</sub> = 25 °C			0,1	mA	
		T <sub>j</sub> = 125 °C				mA	
I <sub>GES</sub>	V <sub>CE</sub> = 0 V, V <sub>GE</sub> = 30 V	T <sub>j</sub> = 25 °C			120	nA	
		T <sub>j</sub> = 125 °C				nA	
$V_{CE0}$		T <sub>j</sub> = 25 °C		1		V	
		T <sub>j</sub> = 125 °C		1,1		V	
$r_{CE}$	V <sub>GE</sub> = 15 V	T <sub>j</sub> = 25°C		37		mΩ	
		T <sub>j</sub> = 125°C		30		mΩ	
V <sub>CE(sat)</sub>	I <sub>Cnom</sub> = 30 A, V <sub>GE</sub> = 15 V	T <sub>j</sub> = 25°C <sub>chiplev.</sub>		2,1	2,5	V	
		$T_j = 125^{\circ}C_{chiplev.}$		2	2,3	V	
C <sub>ies</sub>				1,3		nF	
C <sub>oes</sub>	$V_{CE} = 25, V_{GE} = 0 V$	f = 1 MHz		0,15		nF	
C <sub>res</sub>				0,1		nF	
$t_{d(on)}$				37		ns	
t <sub>r</sub> E <sub>on</sub>	$R_{Gon}$ = 33 $\Omega$	V <sub>CC</sub> = 300V		40		ns	
E <sub>on</sub>		I <sub>C</sub> = 25A		1,1		mJ	
t <sub>d(off)</sub>	$R_{Goff} = 33 \Omega$	T <sub>j</sub> = 125 °C		200		ns	
t <sub>f</sub>		V <sub>GE</sub> =±15V		30		ns	
E <sub>off</sub>				0,8		mJ	
$R_{th(j-s)}$	per IGBT				1,4	K/W	



## SK25GH063



## IGBT Module

## SK25GH063

Preliminary Data

### **Features**

- · Compact design
- · One screw mounting
- Heat transfer and isolation through direct copper bonded aluminium oxide ceramic (DCB)
- N channel, homogeneous Silicon structure (NPT-Non punchtrough IGBT)
- High short circuit capability
- Low tail current with low temperature dependence
- UL recognized, file no. E63532

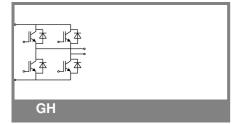
## Typical Applications\*

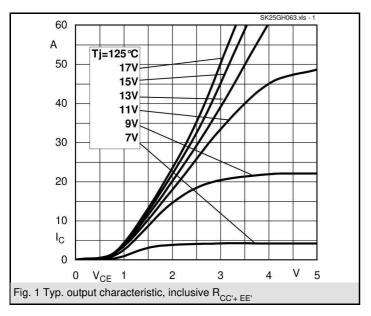
- Switching (not for linear use)
- Inverter
- · Switched mode power supplies
- UPS

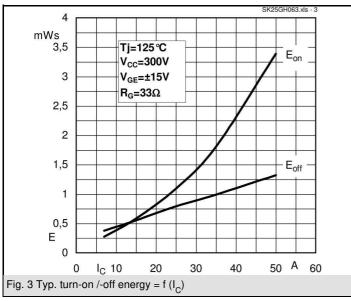
Characteristics									
Symbol	Conditions		min.	typ.	max.	Units			
Inverse Diode									
$V_F = V_{EC}$	$I_{Fnom}$ = 25 A; $V_{GE}$ = 0 V	$T_j = 25  ^{\circ}C_{\text{chiplev.}}$		1,45	1,7	V			
		$T_j$ = 125 °C <sub>chiplev</sub> .		1,4	1,75	V			
V <sub>F0</sub>		T <sub>j</sub> = 125 °C		0,85	0,9	V			
r <sub>F</sub>		T <sub>j</sub> = 125 °C		22	32	mΩ			
I <sub>RRM</sub>	I <sub>F</sub> = 25 A	T <sub>i</sub> = 125 °C		16		Α			
$Q_{rr}$	di/dt = -500 A/μs	,		2		μC			
E <sub>rr</sub>	V <sub>CC</sub> = 300V			0,25		mJ			
$R_{th(j-s)D}$	per diode				1,7	K/W			
$M_s$	to heat sink M1				2	Nm			
w				21		g			

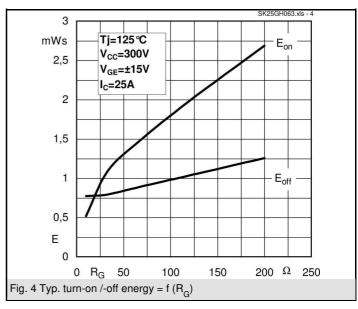
This is an electrostatic discharge sensitive device (ESDS), international standard IEC 60747-1, Chapter IX.

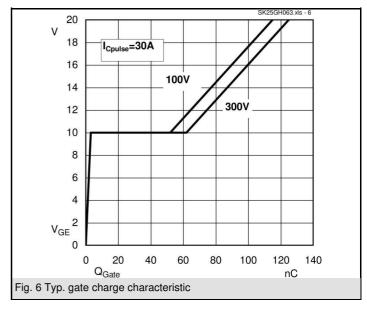
\* The specifications of our components may not be considered as an assurance of component characteristics. Components have to be tested for the respective application. Adjustments may be necessary. The use of SEMIKRON products in life support appliances and systems is subject to prior specification and written approval by SEMIKRON. We therefore strongly recommend prior consultation of our personal.



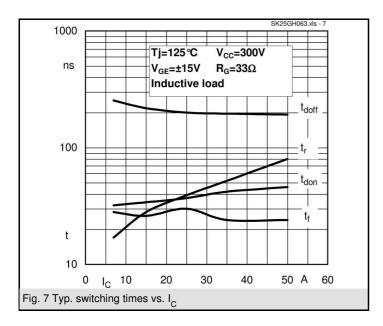


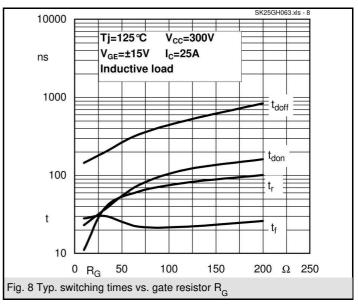


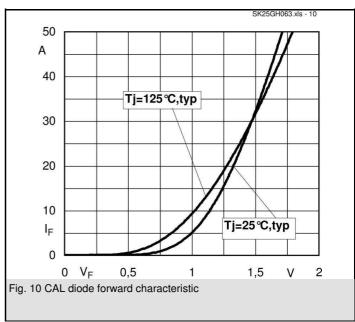




# SK25GH063







# SK25GH063

